Dr. Willibald Stangl General Physician Wildgasse 7 A-3430 Tulln, Austria

August 12, 2006

Dr. Hamer's German New Medicine

My first encounter with Dr. Hamer's discoveries goes back to 1992. I have studied his research extensively and have identified on the brain CTs the impacts and the development of the ring configurations, exactly as he had described it in his book "Krebs – Krankheit der Seele" ("Cancer – A Disease of the Psyche").

In addition, I thoroughly examined my patients' records to find out what could have caused those impacts (the so-called "Hamer Foci"). Each case confirmed that patients had, or were still experiencing, acute emotional conflicts, which eventually resulted in serious changes at the site of various organs (inflammation, functional loss, tumors, and even psychological changes). I also found that the more a patient was ready to speak about the conflict openly and without shyness, the better were the chances to treat the disease at its source and to cure it; but about this later.

Dr. Hamer's medical discoveries are repeatedly dismissed as delusions of a madman [see comment-section below]. I was therefore extremely surprised when I read an article about posttraumatic stress disorder, published in the *Medical Tribune* on February 18th, 2004 (No.8), written by the following medical doctors:

Prof. Dr. Alexander Friedmann (University Clinic for Psychiatry, Vienna, Austria) Prim. Dr. David Vyssoki (head of the Center for Psychosociology, ESRA, Vienna, Austria) Dr. Maria Steinbauer (University Clinic for Psychiatry, Graz, Austria)

The authors point out that an emotional trauma that is experienced as extremely threatening or devastating can trigger a state of deep despair. Unable to cope with the situation, the person feels helpless and **unprepared**. "This psychological shock shatters the world of the individual. We could speak of a **deep impact** which creates not only a hole but also produces **seismic waves**. The whole person becomes a disaster area. **Such acute psychological traumas leave traces in the brain that can be detected with the help of PET/MRI examinations**". The concentration of neuronal connections in the area of the limbic and paralimbic system, which result from the impact, is referred to as "**dread structures**". Dr. Vyssoki indicates that the social network of the extended family, stable personal relationships, and a capability to bond are all indispensable safeguards to help the individual out of this dilemma.

Shortly before this report, an article appeared in the *Austrian Medical Journal* 1/2, 25.01.2005, entitled: "Brain Imaging: Psychic illnesses are visible". The article stresses that with the help of functional MRI (Magnetic Resonance Imaging), researchers are for the first time able to observe psychic disorders on a screen, since the psychic disorder, particularly of schizophrenics, is accompanied with a simultaneous alteration of the brain function, predominantly in the frontal lobe and the limbic system. The conclusion: future treatments can be based on a more solid foundation. So far – so good.

Subsequently, I wrote a letter to the *Medical Tribune*, drawing attention to the fact that the discoveries published in their journal were not new and that they had already been included in Dr. Hamer's post-doctoral thesis, which he submitted to the University of Tübingen 20 years ago. To this day, I have not received a response.

If we compare the phraseology of Prof. Friedmann with Dr. Hamer's, the similarities are bewildering. The wording differs, but as far as the content is concerned, it reflects exactly what Dr. Hamer has discovered and described.

"An extremely acute experience, which catches the individual unprepared, quasi on the wrong foot, and which makes him feel utterly helpless!" The impacts can then be substantiated in specific brain areas. One calls them "seismic waves", and the other calls them "target ring configurations". What is the difference? Dr. Hamer pleads for a preferably complete resolution of the conflicts; Dr. Vyssoki suggests certain safeguards to come to terms with the emotional traumas. Hamer goes even further. He also describes the changes on the various organs in relation to the conflict:

Loss conflicts: ovaries, testicles Territorial conflicts: heart conditions with infarcts, angina pectoris attacks Fear-fright conflicts: larynx Death-fright conflicts: lungs Sexual conflicts: cervical cancer, prostate Fluid conflicts: kidneys, hypertension Self-devaluation conflicts: bone diseases and blood disorders

Much more can be found in Dr. Hamer's publications.

If one takes the time to compare the brain scans with the patients' accounts of their conflicts and the particular emotional distress, the accuracy of Dr. Hamer's findings is startling. As mentioned before, the resolution of the conflict increases the chance of healing considerably. However, from my practical experience I have to admit that patients are often no longer able to resolve their conflicts because they either can't get out of their conflict situation or they have too many relapses and die.

Generally, patients want to get rid of, let's say, a tumor (wherever its location). Once they have been operated, radiation or chemotherapy is then the next step of treatment. But primarily it would be important to find out what caused the disease in order to be able to counteract it effectively. The great accomplishment of Dr. Hamer is that he was able to identify the causes. Only the patient can resolve the conflicts, provided he is sufficiently informed and supported (see also Dr. Vyssoki). There is usually no time allotted for this. Brutally, preventive radiation or strong chemotherapy is administered, which doesn't help. The patients die because the emotional situation was simply ignored. A German oncologist with long-standing experience has sharply criticized this kind of post-operative treatment, and basically denied its successes. Not only is a patient's life never prolonged with chemotherapy, but the quality of his life during whatever time he has left to live is extremely compromised. This is a statement of an acknowledged physician!

My daily medical practice, as well as my experience within my own extended family, shows again and again that one can do without these wearing "post-operative actions", if only the patient could have a chance to live in a secure environment. From my point of view, Dr. Hamer has opened a door which provides access to a profound understanding of the development of diseases. Naturally, nothing is ever final and complete – we continue to add to our knowledge all the time.

If other physicians publish the same observations in an ultra-official manner, why, I wonder, are Dr. Hamer's accomplishments not recognized?

It seems that, as long as Dr. Hamer and his opponents are still alive, it is not possible to back up and retract. Once dismissed, always dismissed. The same happened to Dr. Ignaz-Friedrich Semmelweis during his time. Only after both opposing parties had died, a monument in his honor was erected and a clinic named after him. Today, only a few physicians know that he perished in despair in a mental institution. A recurring drama in medicine!

Obviously, double standards are applied here. This discrepancy has to be stressed, specifically, since the University of Tübingen is legally obliged to test Dr. Hamer's findings, but stubbornly (and desperately) rejects this opportunity, regardless whether his discoveries are correct or incorrect. I am speechless.

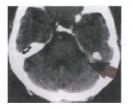
Dr. Willibald Stangl

In 2009, Ralph Moss, Ph.D., Honorary Member of the German Society of Oncology, wrote a "REPORT" entitled "German New Medicine® - Hope or Hoax?". There he states: "I also believe that Hamer's behavior, at least from the time he launched GNM, has been that of a person suffering from a severe mental disease; but I am not qualified to say which one" - "In my opinion, European authorities were right in trying to prevent such a person from practicing and his imprisonment was a profound act of justice to patients past, present and future" (88).

Dr. Hamer was held in the French prison Fleury-Mérogis (Paris) from October 2004 to February 2006. The authorities accused him of having been responsible for the deaths of French citizens due to the availability of his publications in French. It should be mentioned that Dr. Hamer had never spoken to any of the individuals in person.

Moss dismisses the ring-configurations on brain CT scans, which indicate the activity of a Biological Special Program as "artifacts and as a flaw in the way that CT machines sometimes produce images" (40).

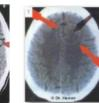
On a brain CT, the activity of a Biological Special Program is visible as a set of concentric rings.



Brain area: brainstem Conflict: death-fright conflict Organ: alveoli lung cells mptom: lung cancer







Brain area: sensory cortex Organ: periosteum left leg Symptoms: numbress

Brain: cerebral cortex Conflict: separation conflict Conflict: territorial loss Organ: coronary arteries Symptoms: angina

cylinder head!!

Brain: motor cortex Conflict: feeling stuck Organ: muscle left arm Symptom: paralysis

Moss discredits Dr. Hamer's brain CT studies, by comparing the ring-configuration on the brain scans with images of "ring artifacts in inanimate objects" (38) such as in a CT scan of a Volkswagen




Figure 2 Ring artifacts in a CT scan of a VW cylinder head¹⁸⁶

In 2006, Dr. Reiner Hartenstein, President of the Bavarian Cancer Society wrote an article for the German newspaper Passauer Woche. There, Hartenstein calls German New Medicine the "abstruse, irrational, and pseudo-scientific medical doctrine of an outsider that must be prevented from being disseminated with all available judicial means." Despite no evidence that Dr. Hamer's findings are incorrect, he is warning patients not to trust "this absurd creed". In response to his accusation, Dr. Hamer invited Dr. Hartenstein to a verification conference to substantiate or withdraw his allegations. Dr. Hamer was prepared to demonstrate the accuracy of his medical findings in front of a video camera on any number of patient cases. He proposed that his presentation be supervised by several professors of natural science to ensure the scientific accuracy of the testing. Dr. Hamer requested that this conference should be held as soon as possible. In an online petition launched in Canada, we also urged Dr. Hartenstein to accept the invitation for a scientific evaluation of GNM.

Dr. Hartenstein declined the offer - like the priests who refused to look through Galileo's telescope, because they literally did not want to see the proof that they were wrong.

Extract from: www.LearningGNM.com